

ECONOMIC SIGNIFICANCE OF RECREATIONAL BOATING IN MINNESOTA

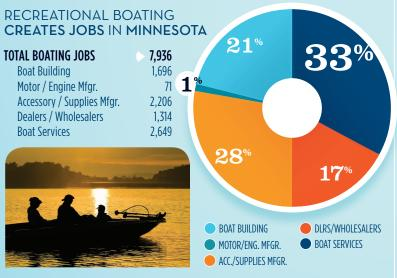
nmma.org



Number of Recreational Boats*	758,255
Recreational Boating Industry Businesses	676
Total Jobs	42,668
Annual Recreational Boating-Related Spending	\$2.3 BILLION




* Total boats are registered boats as reported by states to the USCG.

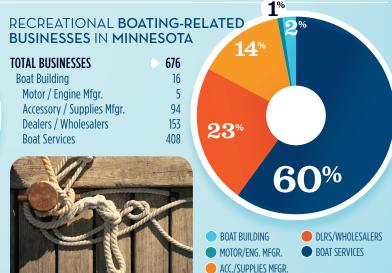


ESTIMATED JOBS IMPACT OF RECREATIONAL BOATING-RELATED SPENDING IN MINNESOTA

EST. TOTAL JOBS	42,668			
	MILLIONS			
EST. TOTAL LABOR INCOME	\$1,763.9			
Est. Direct Income	\$708.1			
Est. Indirect Income	\$448.4			
Est. Induced Income	\$607.4			







RECREATIONAL BOATING INDUSTRY SALES IN MINNESOTA

Boat Building	MILLIONS \$278.9						\$2	278	3.9	MILLION
Motor / Engine Mfgr. Accessory / Supplies Mfgr. TOTAL MFGR. SALES	\$41.7 \$460.0 \$780.6	I					4	641	7	MILLION
Dealers / Wholesalers Boat Services	\$541.5 \$623.1	L					\$4	60	0.0	MILLION
TOTAL RETAIL & SERVICES SALES BOAT BUILDING DLRS/WH							\$5	641	.5	MILLION
 MOTOR/ENG. MFGR. ACC./SUPPLIES MFGR. 			100	200	300	400	\$6	523	3.1	

Source: NMMA's Center of Knowledge; Recreational Marine Research Center at Michigan State University